

MUTAC Review March 16-17, 2006, FNAL, Batavia, IL

Target Simulations

Roman Samulyak

Computational Science Center Brookhaven National Laboratory U.S. Department of Energy

rosamu@bnl.gov





Talk Outline

- Brief summary of previous results
- New development of FronTier MHD code

 Studies of the distortion of the mercury jet entering a 15 T magnetic solenoid. Comparison with HIMAG simulations (UCLA computational MHD group)

Simulation of droplets in magnetic fields

Simulation of the mercury jet – proton pulse interaction. Electrical conductivity models for multiphase systems (cavitating fluids).

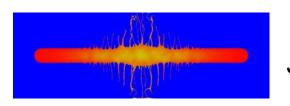
Conclusions and future plans





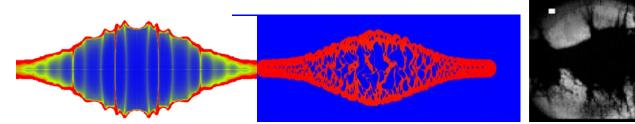
Brief summary of previous results

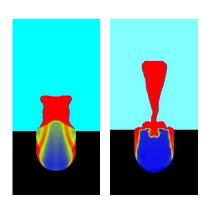
- Developed MHD code for compressible multiphase flows
- Developed EOS homogeneous and heterogeneous models for phase transition (cavitation) and the Riemann solver for the phase boundary
- Studied surface instabilities, jet breakup, and cavitation
- Found that MHD forces reduce both jet expansion, instabilities, and cavitation



Jet surface instabilities

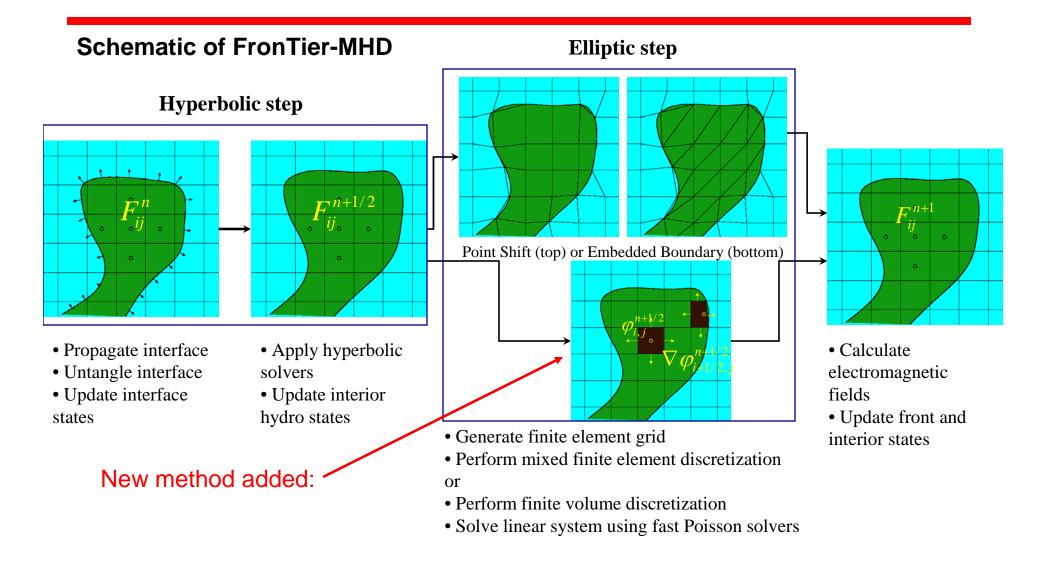
Cavitation in the mercury jet and thimble





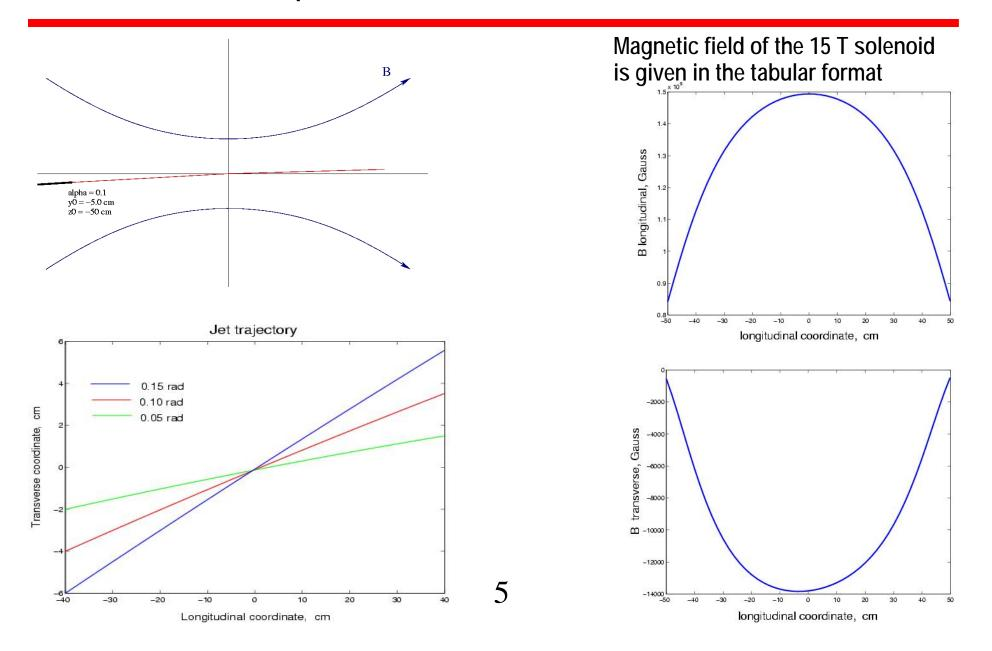
New elliptic solvers for MHD implemented in FronTier

To improve robustness of the code with complex 3D interfaces, a new solver based on the Embedded Boundary method has been implemented and tested.
The new code has been used for 3D jet and droplet simulations.





Mercury jet entering magnetic field. Schematic of the problem.





Two independent studies

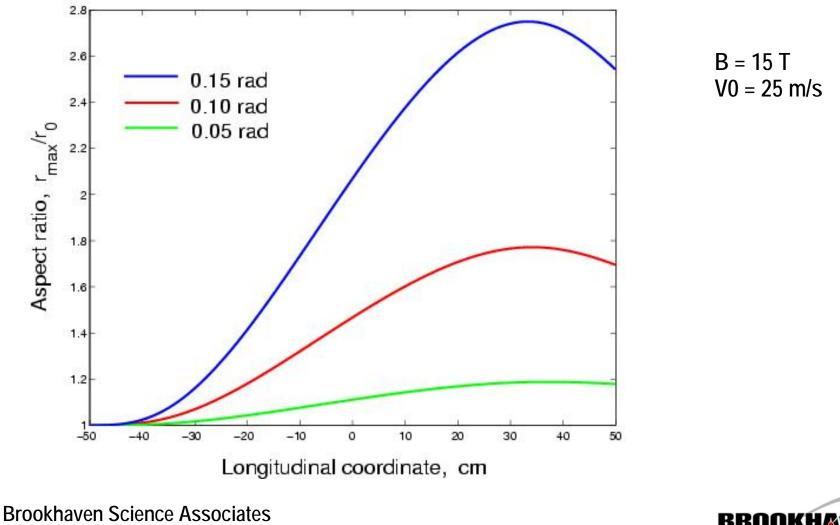
• Direct numerical simulations (FronTier and HIMAG)

• Perturbation series semi-analytical/semi-numerical studies of incompressible MHD system.





Results: Aspect ratio of the jet cross-section. I

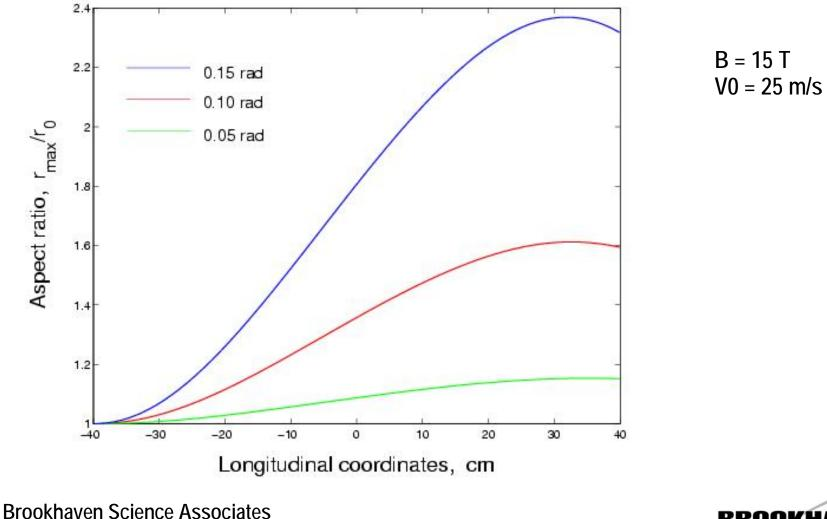




U.S. Department of Energy



Results: Aspect ratio of the jet cross-section. II



8

U.S. Department of Energy





Summary of results

- Jet distortion (aspect ratio) strongly depends on the angle with the solenoid axes (it increases at larger angles)
- Jet aspect ratio increases at smaller jet velocities (at least if the change of velocity is small compared to the reference velocity of 25 m/s)
- Jet aspect ratio increases in nozzle is placed further from the solenoid center


Typical values of the jet aspect ratio in the center of the soleniod:

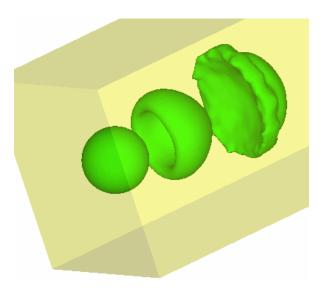
Rmax/R0 = 1.35 at V = 25 m/s, alpha = 100 mrad, B = 15 T Rmax/R0 = 1.09 at V = 25 m/s, alpha = 50 mrad, B = 15 T



UCLA code: HIMAG

- HIMAG is a parallel, second order accurate, finite volume based code for incompressible MHD and Navier-Stokes equations.
- The code has been written for complex geometries using unstructured meshes. Flexibility in choosing a mesh: Hexahedral, Tetrahedral, Prismatic cells can be used.
- An arbitrary set of conducting walls maybe specified. Free surface flows are modeled using the Level Set method. Multiple solid materials can be simulated
- Graphical interfaces are available to assist users from problem setup to post-processing.
- A preliminary turbulence and heat transfer modeling capability now exists.









UCLA jet simulation setup

- The magnetic axis of the solenoid is horizontal. Magnetic field simulated as 24 x 78 windings with 7200 A spaced uniformly in ID 20 cm and OD 80 cm and axial length 1 m
- 100 mrad and 33 mrad tilt angle
- Inlet velocity 20 m/s
- Injection point of the jet is located at -5cm below the magnetic axis and -50cm from the solenoid center.
- The inlet electric potential condition is Phi = 0, trying to simulate disturbances from a
 perfectly conducting nozzle
- MHD forces are turned off at the exit two diameter before the computational boundary
- Computational area 2.5 x 2.5 x 100 cm with 100 x 100 x 200 computational cells.

Brookhaven Science Associates U.S. Department of Energy

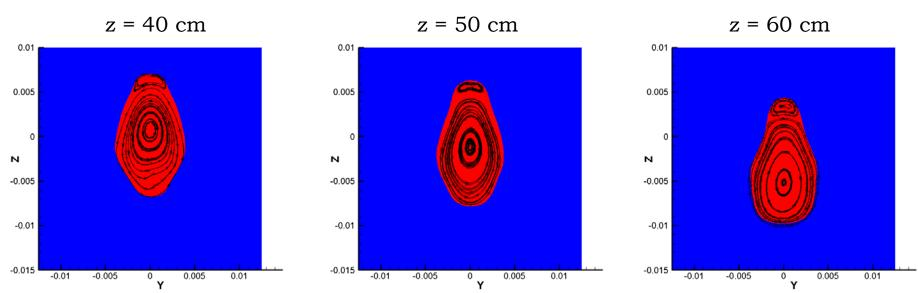
11



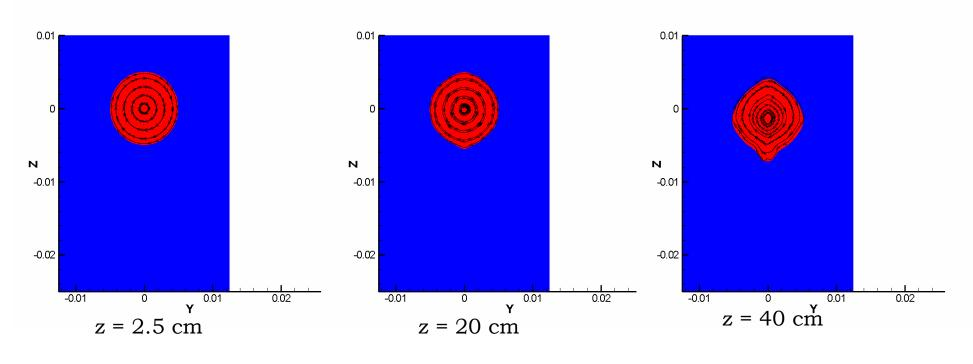
0.01 0.01 0.01 0.005 0.005 0.005 O 0 0 0 N Ν N -0.005 -0.005 -0.005 -0.01 -0.01 -0.01 -0.015 -0.015 -0.015 Ŷ 0.01 0.005 0.01 0.01 -0.01 -0.005 ° **Y** 0.005 -0.01 -0.005 ° **Y** -0.01 -0.005 0.005 z = 0 cmz = 20 cm z = 30 cm

100 mrad tilt angle

Aspect ratio = 1.4 in the solenoid center



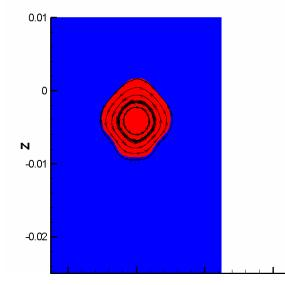
33 mrad tilt angle

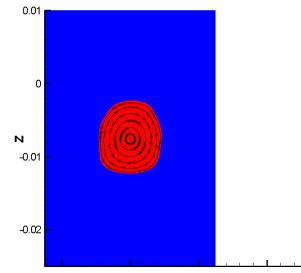


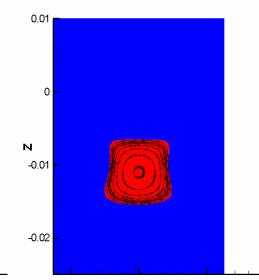
z = 60 cm

z = 80 cm

z = 98 cm









• Confirmed the distortion of the jet in the 15 T solenoid. Jet evolution exhibited the same features: reduction of the aspect ratio with the increase of the jet velocity, sensitivity to the nozzle placement, and the angle of the jet with the solenoid axis.

• Good quantitative agreement was achieved by independent studies.


• As a result of the jet distortion, the cross-section of the mercury jet interaction with the proton pulse is significantly reduced. This reduces particle production rate

• In order to reduce the jet distortion, the angle between the magnetic field and the solenoid axes for future experiments has been reduced to 33 mrad.



• Studied the evolution of droplets (r \sim 1-3 mm) moving longitudinally and transversely in the 15 T solenoid with velocities \sim 10 – 100 m/sec.

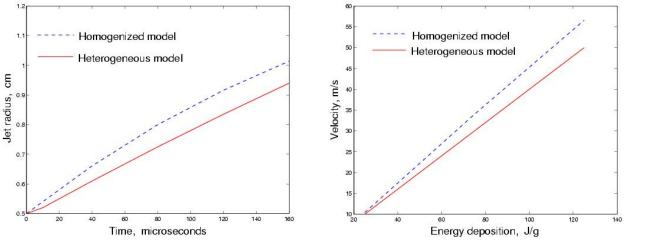
- Change of the velocity of droplets was negligible.
- Slight deformation of droplets traveling longitudinally in the high grad **B** region.

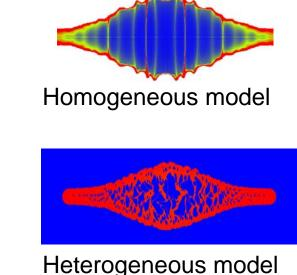


Mercury jet – proton pulse interaction using different EOS models



• We evaluated and compared homogeneous and heterogeneous cavitation models:





- Two models agree reasonably well
- Since 3D direct numerical simulation of cavitation bubbles with the resolution of small scale effects still remain prohibitively expensive, the homogeneous model is currently used for 3D simulations

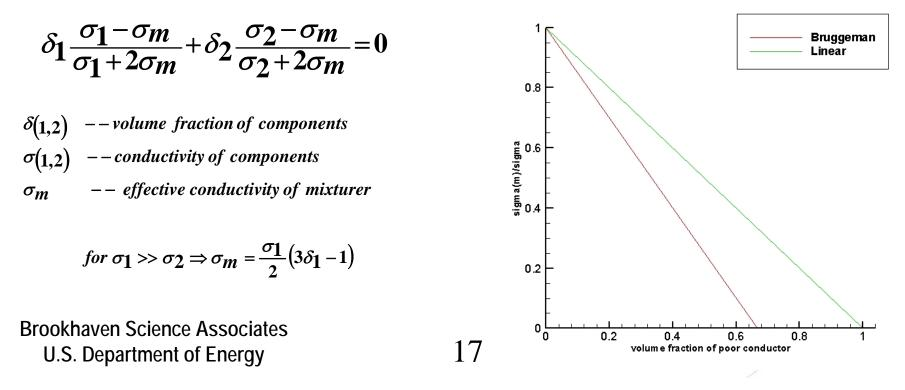
• Problem of electrical conductivity of multiphase domains within the homogeneous model.

Electrical conductivity models for multiphase mixtures (cavitating liquid)

• There are several models for the conductivity of multiphase mixtures (the original one proposed by Maxwell)

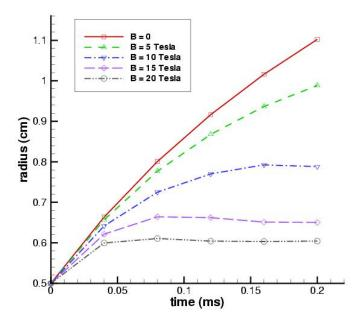
• Most of them predict phase transition (in the conductivity parameter at some critical volume fraction)

• Bruggeman's Symmetrical Effective Medium Theory



Numerical simulations

• The linear conductivity model predicts strong stabilizing effect of the magnetic field



• Stabilizing effect of the magnetic field is weaker if conductivity models with phase transitions are used (~ 20 % for Bruggeman's model)

• Influence of the droplet size on conductivity is being studied now.





Conclusions and Future Plans

New developments of mathematical models, numerical algorithms, and software libraries for the FronTier-MHD code enabled simulations of 3D MHD with geometrically complex interfaces

Deformation of the mercury jet entering 15 Tesla solenoid has been established.
 The design angle between the jet and solenoid axis has been changed to 33 mrad.

Performed simulations of droplets. The calculated velocity change was negligible.

Studies of the electrical conductivity for multiphase domains. Linear conductivity models predicts strong stabilizing effect of the magnetic field. Bruggeman's model predict 20% weaker effect.

3D numerical simulations of the mercury jet – proton pulse interaction using homogeneous cavitation models and new conductivity models.

